

## LTX Technical Data Electric Tractor and Transporter

LTX 20

LTX-T 04

LTX 50/Li-Ion

LTX 50 iGo systems

LTX-T 06/Li-Ion



first in intralogistics

#### LTX Electric Tractor and Transporter Intelligence at work

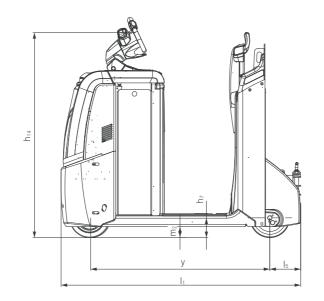
This specification sheet, which conforms to VDI guidelines 2198 and 3597, provides the technical values for the standard equipment only. Different tyres, other masts, the use of accessories, etc. may result in other values.

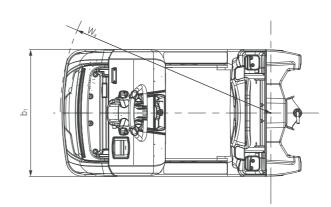
1.1	Manufacturer				STILL	STILL	STILL	STILL
1.2	Manufacturer's type designation				LTX 20	LTX-T 04	LTX 50/Li-lon	LTX-T 06/Li-lon
1.3	Drive				Electric	Electric	Electric	Electric
1.4	Operation				Stand-on	Stand-on	Stand-on	Stand-on
1.5	Load capacity/load		Q	kg		400	-	600
1.5.1	Towing capacity		Q	kg	2000	1000	5000	5000/2000 <sup>1</sup>
1.7	Nominal traction capacity		F	Ν	400	300	-	-
1.9	Wheel base		у	mm	907	1487	1133 <sup>2,3</sup>	1453 <sup>2</sup>
2.1	Service weight (incl. battery)			kg	620 <sup>3</sup>	755 <sup>3</sup>	1223	1207
2.3	Axle load without load	drive end/load end		kg	325/295	415/340	607/616	715/492
3.1	Tyres				Solid rubber/superelastic	Solid rubber/superelastic	Solid rubber/superelastic	Solid rubber/superelastic
3.2	Tyre size	drive end		mm	Ø 230 x 75	Ø 230 x 75	Ø 254 x 102	Ø 254 x 102
3.3	Tyre size	load end		mm	2 x Ø 250 x 80	2 x Ø 250 x 80	Ø 250 x 85	Ø 250 x 85
3.4	Additional wheels (dimensions)			mm	2 x Ø 100 x 40	2 x Ø 100 x 40	_ 3	100 x 40
3.5	Number of wheels (x = driven)	drive end/load end			1x2/2	1x2/2	1x/2 <sup>3</sup>	1x2/2
3.6	Track width	drive end/load end	b10/b11	mm	418/484	418/484	- 3/604	580/620
4.7	Height to top of overhead guard (cabin)		h <sub>6</sub>	mm	-	-	2245 <sup>3, 5</sup>	2275 5
4.8	Stand height/seat height	min./max.	h <sub>7</sub>	mm	754/1044	794/1084	150 <sup>3</sup> //905/1094	180//935/1124
.9	Height drawbar/steering wheel in driving position	min./max.	h <sub>14</sub>	mm	1178/1278	1218/1318	1 2 7 0 <sup>3,6</sup>	1300 5
1.12	Coupling height		h <sub>10</sub>	mm	167	173	190/245/300/355/410	220
1.13	Loading height		h11	mm	-	271	-	430
	Overhang length		l5	mm		531	195	422
1.19	Overall length		l1	mm	1305	2172	1512 <sup>2</sup>	2059 <sup>2</sup>
1.21	Overall width		b1/b2	mm	600	600/636	800	800
1.32	Ground clearance, centre of wheel base		m <sub>2</sub>	mm	40	80	70 <sup>3</sup>	100
1.35	Turning radius		Wa	mm	1080	1660	1480 <sup>2,3</sup>	1640 <sup>2</sup>
.1	Driving speed	laden/unladen		km/h	8/8	8/8	8/14	10/10
	Driving speed, backwards	laden/unladen		km/h	3/3	3/3	6/6	6/6
.5	Traction S2 = 60 min	laden/unladen		Ν	400	400	See diagram	See diagram
5.6	Maximum traction S2 = 5 min	laden/unladen			2000	2000	See diagram	See diagram
5.8	Maximum gradeability	laden/unladen		%	5/10	5/10	See diagram	See diagram
5.9	Acceleration time	laden/unladen		S	4/4	4/4	7.1/5.1	5.2 - 5.9 - 6.6 <sup>1</sup> /4.8
5.10	Service brake				Electromagnetic	Electromagnetic	Electromagnetic	Electromagnetic
6.1	Driving motor, power S2 = 60 min			kW		1.5	3	3
6.3	Battery according to DIN 43531/35/36; A, B, C, no				No	No	No	No
5.4	Battery voltage/nominal capacity K₅			V/Ah	24/200	24/200	24/345-465	24/345-465
5.5	Battery weight ±5%			kg	185	185	402	402
6.6	Energy consumption according to VDI cycle			kWh/h	1.21	1.35	4.3	3.22
6.7	Turnover output			t/h	-	-	475	410
6.8	Energy consumption at maximum handling capacity			kWh/h	-	-	3.86	2.35
8.1	Type of driving control				AC control	AC control	AC control	AC control
10.7	Sound pressure level (driver's ear)			dB(A)	75	75	<70	<70

<sup>1</sup> In combined application <sup>2</sup> With tray 54 or Li-lon +114 mm <sup>3</sup> With ground clearance  $m_2 = 100$  mm: two additional wheels  $b_{10} = 580$  mm, y = 1150 mm (with tray 54 or Li-lon +114 mm),  $h_7 = 180$  mm,  $h_{14} = 1300$  mm,  $W_a = 1497$  mm (with tray 54 or Li-lon +114 mm) <sup>4</sup> ±10%

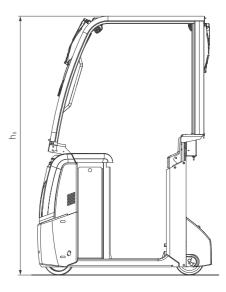
<sup>5</sup> Optional equipment

<sup>6</sup> With tiller adjustment option,  $h_{14}$  setting range = +89 mm/-19 mm



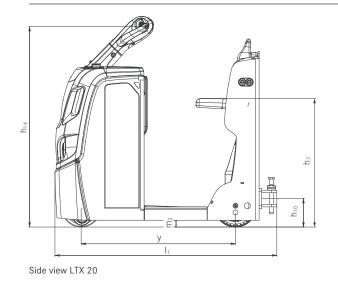


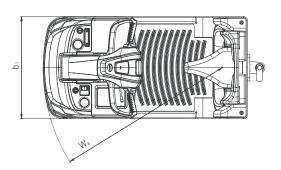




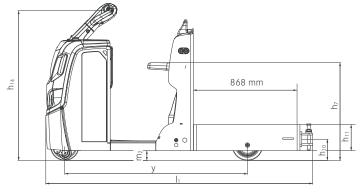
Side view LTX 50 and LTX-T 06 with optional cabin

# LTX Electric Tractor and Transporter Technical Drawings

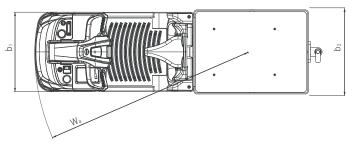




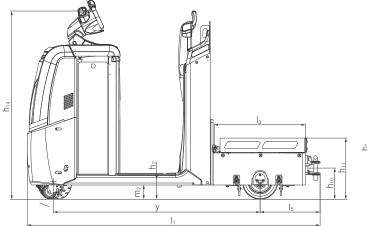
Top view LTX 20

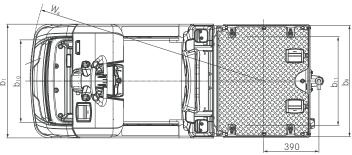


Side view LTX-T 04



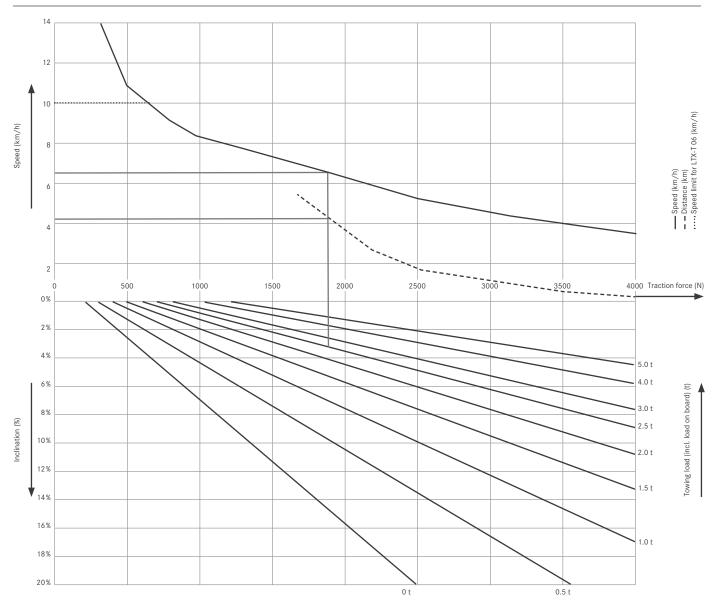
Top view LTX-T 04





#### Side view LTX-T 06

Top view LTX-T 06



This example shows:

- towing load of 2,000 kg

- gradient of 4%

- maximum speed of 6.6 km/h

Important: Only braked trailers should be used with a trailer weight of more than 2.5 t and for any use of trailers on gradients.



LTX in tugger train operation

<sup>-</sup> gradient length 4.4 km

## LTX Electric Tractor and Transporter Detailed Photos LTX 20 and LTX 50



Fast release of coupling from driver's seat  $^{\scriptscriptstyle 1}$ 



Fold-out seat for long driving distances <sup>1</sup>



Driver cabin features intuitive controls <sup>1</sup>



Height-adjustable steering for different drivers  $^{\scriptscriptstyle 1}$ 



Pedestrian mode for efficient order picking <sup>1</sup>



Optional LED daytime running lights for best visibility and improved safety at work <sup>2</sup>



Flexible applications thanks to various connection options for tugger train elements and trailers  $^{\scriptscriptstyle 2}$ 



Optional folding seat for more comfort over longer trips  $^{\scriptscriptstyle 2}$ 

 $^{\rm 1}$  Example shown here is the LTX 20  $\,$  //  $\,^{\rm 2}$  Example shown here is the LTX 50  $\,$ 



Unique STILL Easy Drive steering wheel for optimised driver control and operation of all functions without changing grip  $^{\rm 2}$ 



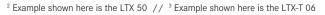
Excellent vehicle visibility thanks to optional Safety Light and Safety Light 4Plus for maximum driver safety  $^{\rm 2}$ 



Storage surface with lashing eyelets for up to 600 kg  $^{\scriptscriptstyle 3}$ 



 $360\,^{\circ}$  personal protection provided by integrated safety laser scanners in the LTX 50 iGo systems





Optional accessory bar for versatile application options and many equipment options including flash lights and working lights  $^{\rm 2}$ 



Flexible use: Transport vehicle with trailer coupling <sup>3</sup>



Storage compartment in the transport platform<sup>3</sup>



Automatic movement of the LTX 50 iGo systems through the warehouse thanks to the automation box and navigation laser

Extremely high safety standards: improved transport quality and no risk of injury or damage to people, forklift trucks, warehouse equipment and goods thanks to the smart safety functions

Outstanding process standards: picking errors and empty runs are avoided, increasing the transport quality

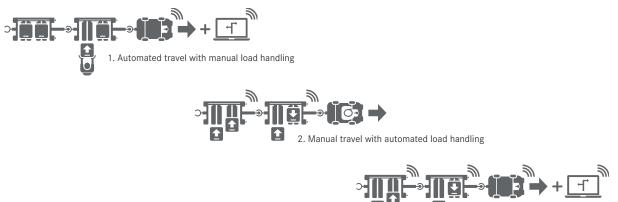
Maximum availability: efficient transport control and IT integration enable fleets to be put to optimal use around the clock

Excellent cost-effectiveness and efficiency: automation sequences are developed in line with your specific customer processes along with a transparent and optimised continual material flow

#### Automated transport solutions

Intralogistics transportation is already automated to a large extent and this trend is growing. Plenty of processes have been putting driverless transport systems to use with success for some time now. Examples include loading and unloading, long-distance transport, production supply and preparation for loading. Automated tugger train systems fall under the category of driverless transport systems. They are most typically used in cases where relatively long stretches of traditional long-distance transport routes are covered by driverless systems and/ or the handling of heavy loads needs to be incorporated into tugger train supply routes within production. And yet automated tugger trains can be used for more than just driverless long-distance transport applications. After all, the efficient use of available resources in a way that adds value is what automation is all about. The automotive sector is a clear forerunner in the use of automated tugger train systems, although a cross-industry trend is emerging. Port and hospital logistics applications as well as bulk manufacturers, assembly lines in series production and companies operating in the fields of recycling, retail and logistics also look set to use automated tugger trains or tugger train solutions in future.

There are three levels of automation when it comes to tugger trains, depending on the process step:



The LTX 50 iGo systems combines automated travel with automated load handling, making it ideal for production supply amongst other applications.



#### Advantages of automated tugger trains

Automation solutions in logistics are not a temporary trend. They are setting the course for future processes. The advantages of an automated tugger train are plain to see: Damage to forklift trucks, warehouse equipment and goods is minimised. There is no risk of accidents involving people thanks to the smart safety functions. Just-in-time or just-in-sequence deliveries to the necessary locations and the fact that materials and carriers can be supplied and removed with absolute precision as a result, mean that delivery frequencies can be increased. Smart software integrated into automated tugger trains and precise navigation make faulty processes are a thing of the past. The flow of goods is optimised without any sign of picking errors, empty runs or goods mix-ups. All of our driverless transport systems comply with the necessary requirements (including the Machinery Directive and ISO 3691-4) and they are fitted with tried-and-tested sensor devices. The following safety features are also included: a safety laser scanner that detects people and objects in the travel path; visual and acoustic warning systems (triggered, for example, when there is a change in the direction of travel); and an emergency stop button that can be used to bring the forklift truck to an immediate standstill. The different levels of automation are easy to scale. A route that has been automated once can be adapted, expanded and even combined with other automated solutions without much extra time and effort. Ease of work: low entry and large foot space

Suitable for compact working areas: very agile and compact (600 mm vehicle width)

Multi-functional: available as tractor or transporter



#### LTX 20/LTX-T 04

Intelligence at work - and good-looking as well. The LTX 20 compact tractor by STILL stands out not only due to its high functionality but in particular through its carefully conceived design. And design means much more than superficial optics: For example, the ergonomic back rest with folding seat makes work both relaxing and back-friendly. Apropos work - this is something this lean tractor can do better than any other: Highly compact and agile, it pulls heavy loads of up to 2 tons with a convincing acceleration performance. The precise steering allows drivers to handle loads safely at all times.

With a width of only 600 mm, the LTX 20 can be quickly and safely manoeuvred even in the narrowest of aisles. It is therefore ideal for tugger train solutions in lean production or for baggage handling at airports, but also many further areas of application. For instance, the LTX 20 is ideal for moving laundry in hospitals or transporting materials for repair and maintenance work of all kinds - because the transport version LTX-T 04 can move up to 400 kg directly on the vehicle's rear.

High handling capacity thanks to maximised towing load of up to 5,000 kg and speeds of up to 14 km/h

Best ergonomics thanks to optional pneumatically-damped driver's station and adjustable STILL Easy Drive steering wheel

Suitable for narrow aisles thanks to compact dimensions



#### LTX 50/LTX-T 06

Reliable on-time delivery sequences are one of the LTX 50's specialities. Deployed as a tugger train, the future-proof electric tractor can tow trailers with overall weights of up to 5,000 kg down narrow aisles with absolute precision at your production facilities. Thanks to the top speed of up to 14 km/h even long trips can be covered in the shortest possible time. This makes for an efficient and lean production, reduces internal traffic volumes and saves money. Drivers are happy to use the unique STILL Easy Drive steering wheel with an integrated display.

The controls are arranged in an intelligent fashion so that they can be comfortably operated with either hand without changing grip. In addition, the precise and smooth electrical steering with automatic centring keeps the vehicle always on track. Work comfort may be enhanced with the optional pneumatically-damped driver stand platform with foldable seat and height-adjustable back rest. High battery capacities make the LTX 50 a real long-distance runner - the optional Li-lon technology even allows you to benefit from round-theclock availability. As transport version, the LTX-T 06 tows 5,000 kg; with an additional load of up to 600 kg it tows 2,000 kg in combined application.

#### Power

- Powerful, reliable, low maintenance: modern three-phase drive motors
- Strong handling performance: high towing loads of 2,000 to 5,000 kg
- Fast goods transport: speeds of up to 14 km/h with the LTX 50 and up to 8 km/h with the LTX 20
- Always available: optional lateral battery changes and the Li-Ion battery option for the LTX 50 allows fast charging and simple intermediate charging
- High performance: pedestrian mode saves mounting and dismounting
- With the LTX-T 06 up to 600 kg additional load possible

#### Precision

- Intuitive control of all functions without changing grip: innovative STILL Easy Drive steering wheel on the LTX 50
- Precision coupling: fast and safe thanks to full visibility of the trailer coupling
- Shock-free and safe goods transport: precision acceleration and steering behaviour plus optional pedestrian mode
- The ideal driving programme for any application
- The software-based transport controls for the LTX 50 iGo systems enable fleets to be put to optimum use, whilst guaranteeing a high level of process reliability, traffic management, visualisation of truck movements, battery charge status monitoring and a drop in the rate of errors - The flow of materials and information is always reliable and displayed comprehensively and transparently

#### Ergonomics

- Standing comfortably: modern, sprung and damped driver stand platform; for the LTX 50 even an optional adjustable pneumaticallydamped stand-on platform
- More comfort over long trips: folding seat for more travel comfort
- Fatigue-free working: low vehicle entry simplifies mounting and dismounting
- Generous driver cabin with storage space
- Easily loadable transporter: cargo area height from 271 mm on the LTX-T 04
- The option to manually operate STILL's automated series-produced trucks, such as the LTX 50 iGo systems, affords greater flexibility and ensures that processes, material flow and ease of access to goods can be guaranteed at all times

#### Compactness

- Narrow design: extremely compact and agile for working in tight spaces
- Down the narrowest aisles: very small turning radius enables application in narrow aisles

#### Safety

- High safety and accident prevention: high visibility of the vehicle thanks to optional LED daytime running lights, Safety Light and Safety Light 4Plus
- Versatile and flexible access control with FleetManager 4.x
- High safety on curvy routes: steering angle dependent Curve Speed Control
- Prevention of impact damage: versatile collision protection options
- Improved transport quality and no risk of injury or damage to people, forklift trucks, warehouse equipment and goods thanks to the smart safety functions of the LTX 50 iGo systems

#### Environmental Responsibility

- A glowing example: long service life and energy-saving LED lamps
- Sustainable: over 95 per cent of all materials used are recyclable
- Low energy costs at the touch of a button: efficiency mode Blue-Q on the LTX 50
- Minimised noise emissions due to very quiet driving motor

# LTX Electric Tractor and Transporter Equipment Variants



		LTX 20	LTX-T 04	LTX 50	LTX-T 06
	Shelf in driver cabin, load side	٠	•	0	0
	Driver's station with narrow back rest	—	—	0	0
.≘	Knee pads	•	•	0	0
cab	Height-adjustable steering wheel	•	•	0	0
Driver cabin	Damped stand platform	•	•	•	•
D	Pneumatic damped stand platform	—	—	0	0
	Pneumatically damped stand platform with coupled folding seat	_	_	0	0
	Folding seat			0	0
	Accessory bracket drive side – low	0	0	0	0
	Accessory bracket drive side – high with cross piece	—	—	0	0
	Accessory bracket load side – low	_	_	0	0
	Accessory bracket load side – high with cross piece	—	—	0	0
les	Adjustable DIN A4 writing pad	_	_	0	0
Additional accessories	12 V car power socket	_	_	0	0
cce	Pedestrian mode via butterfly switch on steering wheel/lateral push buttons	0	_	0	0
lal a	Pedestrian mode via push buttons on side of back rest	0	0	0	0
itior	Refrigeration model for up to -30 °C in alternation Foil roller holder, drive/load side	_	_	0	0
Add	MMS prepared		_	0	0
	Data transmission, Bluetooth	_	_	0	0
	Data transmission, GPRS	_		0	0
	Hydraulic function for STILL tugger train elements – control using contact switches		_	0	_
	Hydraulic function for STILL tugger train elements – operation by switch	_	_	0	_
	Battery compartment for 200 Ah, craneable			_	_
	Battery compartment for 200 Ah, lateral change	0	0	_	_
_	Battery compartment for 345-465 Ah, craneable	_	_		
sten	Battery compartment for 345-465 Ah, lateral change	_	_	0	0
y sy	Battery compartment for 560-620 Ah, craneable	_	_	0	0
Battery system	Battery compartment for 560-620 Ah, lateral change	_	_	0	0
Ba	Battery compartment Li-lon battery 205-410 Ah	_	_	0	0
	Adapter tray for alternative batteries	_	_	0	0
	On-board charger	0	0	0	0
	Ground clearance 40 mm	•	0	_	_
	Ground clearance 70 mm	—	—	•	—
	Ground clearance 80 mm	0	•	—	
e	Ground clearance 100 mm	—	—	0	•
Frame	Rubber protection, bottom	_	_	0	0
	Steel guard, low	—	—	0	0
	Steel guard, high	_	-	0	0
	Steel guard and rubber protection, low	_	_	0	0
	FleetManager: shock detection, reports	0	_	0	0
	Rear view mirror	0	0	0	0
	Warning signal when reversing	0	0	0	0
>	Flashlight Safety Light /Safety Light 4Plus front	0	0	0	0
Safety	LED daytime running lights	0	0	0	0
0	Key access	•	•	•	•
	PIN code access	_	_	0	0
	FleetManager access	_	_	0	0
	Super elastic tyres, load side		•	•	
	Super elastic tyres, non marking, load side	0	0	_	_
	Solid rubber tyres, load side	0	0	—	—
	Solid rubber tyres, non marking, load side	0	0	0	0
(0	Polyurethane tyres, load side	—	—	0	0
Tyres	Solid rubber drive wheel	•	•	•	•
-	Solid rubber drive wheel, treaded	—	—	0	0
	Solid rubber drive wheel, non marking	0	0	-	_
	Polyurethane drive wheel	0	0	0	0
	Polyurethane drive wheel, treaded	_	_	0	0
	Super elastic drive wheel	—	—	—	_
Drive	Maintenance-free three-phase drive motor	•	•	٠	•
	Fully encapsulated dirt and dust proof components	•	•	•	•
Trailer coupling for STILL tugger trains	One-stage trailer coupling	•	•	0	0
Trailer upling LL tug trains	Three-stage trailer coupling	0	0	•	_
T coul STIL	Rockinger coupling		_	0	0
				-	-

• Standard O Optional — Not available



STILL GmbH Berzeliusstraße 10 D-22113 Hamburg Tel.: +49 (0)40/73 39-20 00 Fax: +49 (0)40/73 39-20 01 info@still.de For further information please visit: www.still.eu

STILL is certified in the following areas: Quality management, occupational safety, environmental protection and energy management.



### first in intralogistics